









Arkay Windows is a specialist large-scale fabricator *with over 30 years experience* based in Watford, North West London.

Through growth built on putting our customers first, we have risen to supply some of the country's biggest retail companies, contractors and commercial installers.

Arkay Windows

Watford: 01923 803923 London: 020 8889 6821 58BD@arkaywindows.com

www.arkaywindows.com



58BD ENTRANCE DOOR

Available in a wide range of styles and formats, our stylish aluminium Entrance door system is suitable for both light and medium-duty use. Designed with security and flexibility front of mind, every door in the range is available in single and double configurations making them ideal for almost any application.

DESIGN FEATURES

- Certified under the Secured By Design scheme
- Tested to PAS 24
- Multi-point locking mechanism

OPTIONS

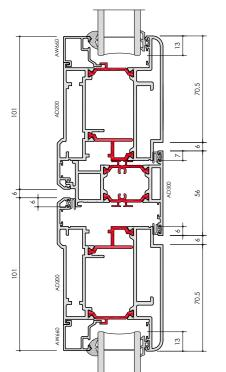
- Glazing 24mm 40mm
- 58mm or 70mm frame depth to accommodate varying types of applications
- Low threshold option for Part M Building regulation
- Available in a range of single or dual colour and anodised finishes
- Available for new build or refurbishments
- Available in single or double door configuration

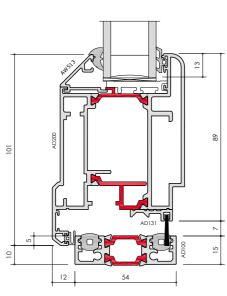


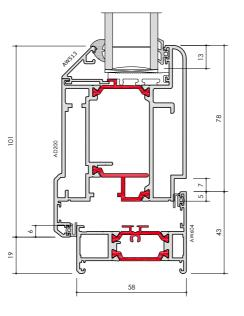




Cill Detail
Standard Threshold







SPECIFICATIONS

PERFORMANCE & ACCREDITATION	SINGLE OPEN IN	SINGLE OPEN OUT	DOUBLE OPEN IN	DOUBLE OPEN OUT
Air permeability	Class 4 (600 Pa)	Class 4 (600 Pa)	Class 2 (300 Pa)	Class 2 (300 Pa)
Water penetration	Class 3a (100 Pa)	Class 7a (300 Pa)	Class 7a (300 Pa)	Class 9a (600 Pa)
Wind resistance	Class A3 (1200 Pa)	Class AE2400 (2400 Pa)	Class A2400 (2400 Pa)	Class A2400 (2400 Pa)
Building regulations part L compliant	✓	✓	✓	✓
Building regulations part M compliant	✓	✓	✓	✓
Acoustic performance (dB)	npd	npd	npd	npd
•U-value (double glazing)	1.7 W/m ² K			
†U-value (triple glazing)	1.4 W/m ² K	1.4 W/m ² K	1.5 W/m ² K	1.5 W/m ² K
Fire (EN1631-3)	npd	npd	npd	npd
Smoke (EN1631-3)	npd	npd	npd	npd
Security	PAS 24	PAS 24	PAS 24	PAS 24
3rd party certification	Q-mark	Q-mark	Q-mark	Q-mark
Secured by design	Yes	Yes	Yes	Yes
Durability EN1191 category	50,000 Cycles	50,000 Cycles	50,000 Cycles	50,000 Cycles
SYSTEM DEPTH				
Units (mm)	58mm and 70mm	58mm and 70mm	58mm and 70mm	58mm and 70mm
DESIGN FEATURES				
Thermally broken	✓	✓	~	~
Low threshold	✓	✓	✓	✓
Panel door	✓	✓	✓	✓
Feature design - rounded contours	✓	✓	✓	✓
Sightline (Head)	120mm	120mm	120mm	120mm
Sightline (Cill)	111mm	111mm	111mm	111mm
Sightline (Jamb)	120mm	120mm	120mm	120mm
Sightline (Meeting Stile)	208mm	208mm	208mm	208mm
HARDWARE				
Multi-point locking	✓	~	✓	✓
Barrell hinges	✓	✓	✓	✓
FINISHES				
Single colour	✓	✓	✓	✓
Dual colour	✓	~	✓	✓
Textured	✓	✓	✓	✓
MAXIMUM SIZES AN	D WEIGHTS			
Maximum door leaf size	1020mm x 2160mm	1020mm x 2160mm	1020mm x 2160mm	1020mm x 2160mm
Maximum door leaf weight	90 kg	90 kg	90 kg	90 kg
Maximum glazing thickness	24mm - 40mm	24mm - 40mm	24mm - 40mm	24mm - 40mm
APPLICATIONS				
New build	✓	✓	✓	✓

[•] U-Value (Double Glazing) - Single Doors are calculated using EN ISO 10077 - Part 2, 1000mm x 2180mm Single Door with Ugr 1.0 W/m²K using AW604 outerfame and AD200/AD201 vent. Double Doors are calculated using EN ISO 10077 - Part 2, 2000mm x 2180mm Single Door with Ugr 1.0 W/m²K using AW604 outerfame and AD200/AD201 vent.

LU-Value (Triple Glazing) - Single Doors are calculated using ENISO 10077 - Part 2, 1000mm x 2180mm Single Door with Ugr 0.7 W/m²K using AW604 outerframe and AD200/AD201 vent. Double Doors are calculated using ENISO 10077 - Part 2, 2000mm x 2180mm Single Door with Ugr 0.7 W/m²K using AW604 outerframe and AD200/AD201 vent.